ArcBest

Earnings Presentation

1Q'24



Forward Looking Statements

The following is a "safe harbor" statement under the Private Securities Litigation Reform Act of 1995: Certain statements and information in this presentation may constitute "forward-looking" statements" within the meaning of the Private Securities Litigation Reform Act of 1995, including, among others, statements regarding (i) our expectations about our intrinsic value or our prospects for growth and value creation and (ii) our financial outlook, position, strategies, goals, and expectations. Terms such as "anticipate," "believe," "could," "estimate," "expect," "forecast," "foresee," "intend," "may," "plan," "predict," "project," "scheduled," "should," "would," and similar expressions and the negatives of such terms are intended to identify forward-looking statements. These statements are based on management's beliefs, assumptions, and expectations based on currently available information, are not guarantees of future performance, and involve certain risks and uncertainties (some of which are beyond our control). Although we believe that the expectations reflected in these forward-looking statements are reasonable as and when made, we cannot provide assurance that our expectations will prove to be correct. Actual outcomes and results could materially differ from what is expressed, implied, or forecasted in these statements due to a number of factors, including, but not limited to: the effects of a widespread outbreak of an illness or disease or any other public health crisis, as well as regulatory measures implemented in response to such events; external events which may adversely affect us or the third parties who provide services for us, for which our business continuity plans may not adequately prepare us, including, but not limited to, acts of war or terrorism, or military conflicts; data privacy breaches, cybersecurity incidents, and/or failures of our information systems, including disruptions or failures of services essential to our operations or upon which our information technology platforms rely; interruption or failure of third-party software or information technology systems or licenses; untimely or ineffective development and implementation of, or failure to realize the potential benefits associated with, new or enhanced technology or processes, including our customer pilot offering of Vaux; the loss or reduction of business from large customers or an overall reduction in our customer base; the timing and performance of growth initiatives and the ability to manage our cost structure; the cost, integration, and performance of any recent or future acquisitions and the inability to realize the anticipated benefits of the acquisition within the expected time period or at all; unsolicited takeover proposals, proxy contests, and other proposals/actions by activist investors; maintaining our corporate reputation and intellectual property rights; nationwide or global disruption in the supply chain resulting in increased volatility in freight volumes; competitive initiatives and pricing pressures; increased prices for and decreased availability of equipment, including new revenue equipment, decreases in value of used revenue equipment, and higher costs of equipment-related operating expenses such as maintenance, fuel, and related taxes; availability of fuel, the effect of volatility in fuel prices and the associated changes in fuel surcharges on securing increases in base freight rates, and the inability to collect fuel surcharges; relationships with employees, including unions, and our ability to attract, retain, and upskill employees; unfavorable terms of, or the inability to reach agreement on, future collective bargaining agreements or a workforce stoppage by our employees covered under ABF Freight's collective bargaining agreement; union employee wages and benefits, including changes in required contributions to multiemployer plans; availability and cost of reliable third-party services; our ability to secure independent owner-operators and/or operational or regulatory issues related to our use of their services; litigation or claims asserted against us; governmental regulations; environmental laws and regulations, including emissions-control regulations; default on covenants of financing arrangements and the availability and terms of future financing arrangements; our ability to generate sufficient cash from operations to support significant ongoing capital expenditure requirements and other business initiatives; self-insurance claims, insurance premium costs, and loss of our ability to self-insure; potential impairment of long-lived assets and goodwill and intangible assets; general economic conditions and related shifts in market demand that impact the performance and needs of industries we serve and/or limit our customers' access to adequate financial resources; increasing costs due to inflation and higher interest rates; seasonal fluctuations, adverse weather conditions, natural disasters, and climate change; and other financial, operational, and legal risks and uncertainties detailed from time to time in ArcBest Corporation's public filings with the Securities and Exchange Commission ("SEC").

For additional information regarding known material factors that could cause our actual results to differ from those expressed in these forward-looking statements, please see our filings with the SEC, including our Annual Report on Form 10-K, Quarterly Reports on Form 10-Q, and Current Reports on Form 8-K.

Readers are cautioned not to place undue reliance on forward-looking statements, which speak only as of the date hereof. We undertake no obligation to publicly update or revise any forward-looking statements after the date they are made, whether as a result of new information, future events, or otherwise.



Three-Point Strategy Continues to Deliver Shareholder Value & Drive Business Growth



Accelerate Growth

Secure new customers

Expand with existing customers through market penetration

Retain existing customers





Increase Efficiency

Leverage technology

Optimize ABF network

Drive scale and productivity to improve Asset-Light operating margin





Drive Innovation

Develop and implement disruptive and game changing innovations

Launch new revenue streams

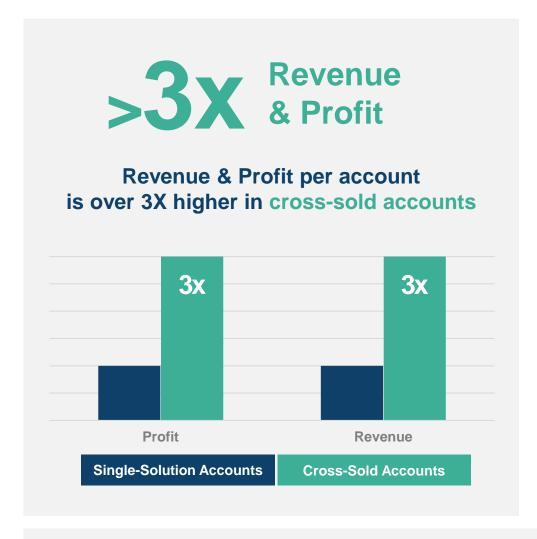
Co-create and scale with customers



ENHANCED SHAREHOLDER VALUE



ARCBEST'S CUSTOMER-LED STRATEGY YIELDS RESULTS





Asset-Light + Asset-Based

Over 70% of our customers who use asset-light services also utilize our asset-based services

5%

Higher Customer Retention

Retention rates are 5 percentage points higher on cross-sold accounts than on single-solution accounts

A customer-focused growth strategy enables faster and more efficient growth

QUARTER IN REVIEW

3-Year High

Highest On-Time
Performance & Network
Efficiency Since 2021



5 Sustainability Report Issued

+35%
Pipeline Since January

Customer Demand is Strong and Growing





Launched Vaux Smart Autonomy \$1B

Revenue
Generated



EXCELLENCE IN ACTION










10x Winner

ATA Excellence

in Security







THE AMERICAS'
FASTEST GROWING
COMPANIES 2024



ATA Cargo Claims and Loss Prevention





National Carrier of the Year

Q1 2024⁽¹⁾

Key Metrics

ARCBEST CONSOLIDATED

(From Continuing Operations)

- 1) All comparisons are on a year-over-year basis.
- 2) See non-GAAP reconciliation in the Additional Information section of this presentation.

ArcBest

\$1B

ArcBest Consolidated Revenue

I -6%

\$42.6M

Non-GAAP
Operating Income(2)

I-18%

\$1.34/diluted share

Non-GAAP Net Income (2)

1 -15%

SOLID FINANCIAL POSITION

EBITDA⁽²⁾ **\$73M**

Liquidity \$474M Net Cash \$29M Q1 2024⁽¹⁾

Key Metrics **ASSET-LIGHT**

- 1) All comparisons are on a year-over-year basis.
- 2) See non-GAAP reconciliation in the Additional Information section of this presentation.

\$396M

Revenue

■ -9% per day

(\$4.7M) **Non-GAAP Operating Loss**⁽²⁾

1 -215%

(\$2.9M) Adjusted EBITDA⁽²⁾

I -148%

APRIL 2024 PRELIMINARY

Revenue

↓ -7% per day

Q1 2024⁽¹⁾

Key Metrics **ASSET-BASED**

- 1) All comparisons are on a year-over-year basis.
- 2) See non-GAAP reconciliation in the Additional Information section of this presentation.

ArcBest

\$671M

Revenue

■ -3% per day

Daily Total

Tonnage

1 -16.8%

Daily Total Shipments

Daily Core 12% Shipments

\$53.5M **Non-GAAP Operating Income**⁽²⁾

= Flat

92.0%

Non-GAAP Operating Ratio⁽²⁾

30 bps improvement

1 -6.2%

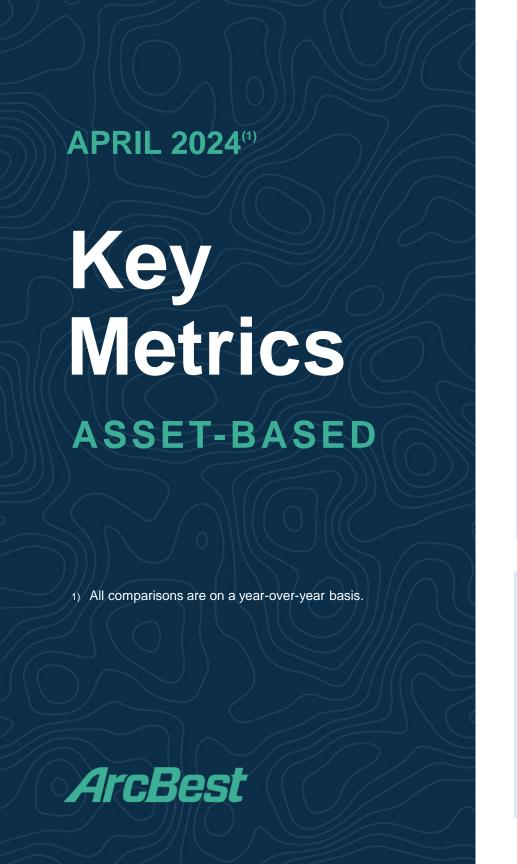
1 15.6%

Total Billed

Rev/CWT

5.3% **Average Increase** on Contract Renewals and **Deferred Pricing** Agreements

1150 bps



APRIL 2024
PRELIMINARY

Daily Billed Revenue

1 -4%

Total Billed Rev/CWT

1 24%

Total Billed Rev/Shipment

1 4%

Daily Total Tonnage

1 -22%

Daily Core 19%

Daily Total Shipments

1 -7%

Daily Core 13%

Total Weight/Shipment

1 -16%

BALANCED APPROACH TO CAPITAL ALLOCATION

Strong business performance enables ArcBest to invest organically in the business and provide returns to shareholders while maintaining a solid balance sheet and investment-grade credit metrics

Organic Growth Investments

Projected 2024 Net Capital Expenditures of \$325M - \$375M

 Part of a multi-year investment plan for equipment, real estate, innovation and technology — structured for cost optimization, revenue growth and enhanced work environment

Share Repurchases & Dividends

- Increased share repurchase program authorization to \$125 million in early 2024
- Currently paying a \$0.12/share quarterly dividend

M&A Strategies

- Complementary to our solutions offered
- Strong culture fit, experienced leadership team and a pathway to solid returns
- Strategic technology and innovative partnerships



City Route Optimization

Continues to Provide Meaningful Cost Savings

1.5%

Increase in street productivity

17%

Reduction in local cartage utilization

\$12.3 Million
In Cost Savings

SERVICE IMPROVEMENTS

We listened to Customers

Developed Solutions to meet their needs

Resulting in improved service & efficiency







63K

Asset-Based Customer Interactions Reviewed In 2023

Focus Area	Recently Completed	Ongoing Initiatives	Upcoming Projects	
Customer Service	3	4	2	
Claims Prevention	3	1	5	
Pickup Performance	3	2	6	
Pricing & Billing	3	1	5	

95%

Single-Invoice Bills

3-Year

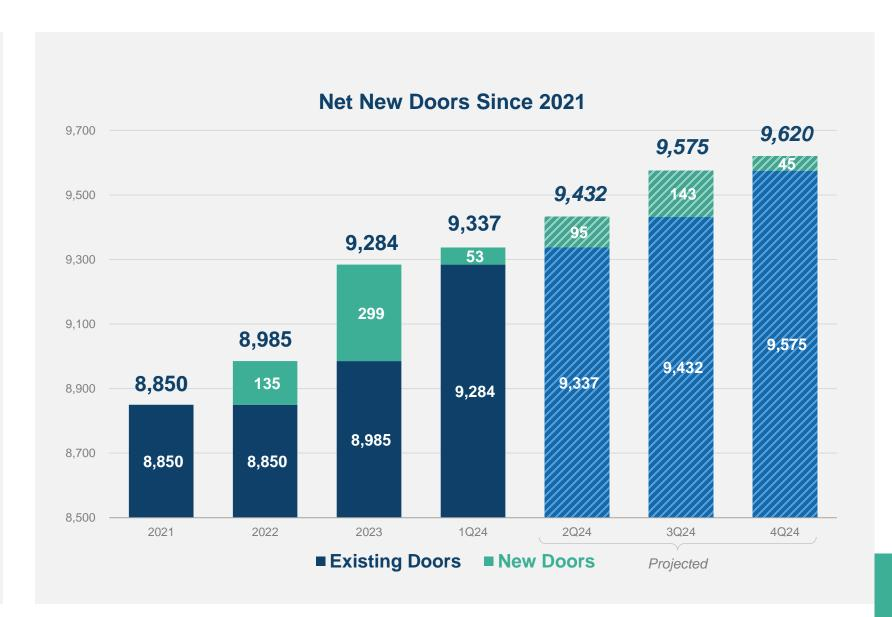
3-year high for on-time performance

10-Year

10-year high for load average performance

FACILITY PLAN ENABLES GROWTH

- ArcBest continues to invest organically to grow capacity
- Long-term facility plan designed to enable growth
- ✓ Planning nearly 800 door expansion since 2021, with 336 adds in 2024
- Ongoing remodels & renovations across other existing facilities



Strategy in Action

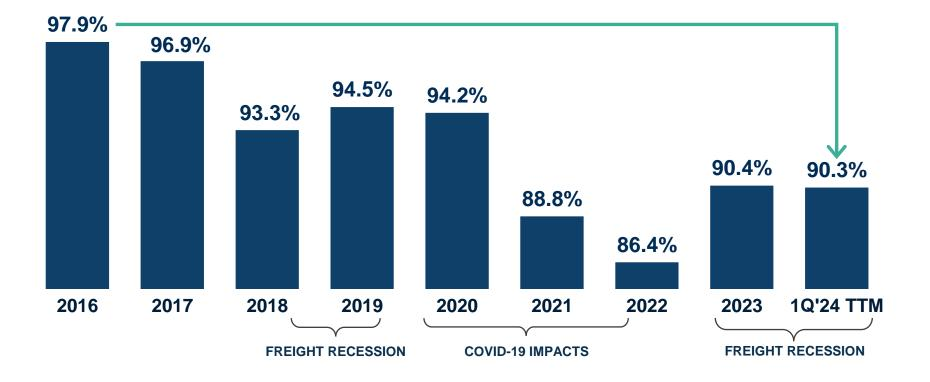
Improvement in Asset-Based Operating Ratio⁽¹⁾

(1) Operating Ratio adjusted for certain unusual items. See Reconciliations of GAAP to non-GAAP Financial Measures in the Additional Information section of this presentation.

ArcBest

760 bps IMPROVEMENT

Compared to 2016



ADDITIONAL INFORMATION

Reconciliations of GAAP to Non-GAAP Financial Measures (Unaudited)

Note: ArcBest Corporation reports its financial results in accordance with generally accepted accounting principles ("GAAP"). However, management believes that certain non-GAAP performance measures utilized for internal analysis provides analysts, investors, and others the same information that we use internally for purposes of assessing our core operating performance and provides meaningful comparisons between current and prior period results, as well as important information regarding performance trends. Accordingly, using these measures improves comparability in analyzing our performance because it removes the impact of items from operating results that, in management's opinion, do not reflect our core operating performance. Non-GAAP financial measures should be viewed in addition to, and not as an alternative for, our reported results. These financial measures should not be construed as better measurements than operating income, operating cash flow, net income or earnings per share, as determined under GAAP.



Reconciliations of GAAP to Non-GAAP Financial Measures (Unaudited)

- 1) Represents costs related to our customer pilot offering of Vaux and initiatives to optimize our performance through technological innovation. The 2023 period also includes costs associated with the freight handling pilot test program at ABF Freight, for which the decision was made to pause the pilot during third quarter 2023.
- 2) Represents the amortization of acquired intangible assets in the Asset-Light segment.
- 3) Represents change in fair value of the contingent earnout consideration recorded for the MoLo acquisition.
- 4) Represents a noncash impairment charge to write off our equity investment in Phantom Auto, a provider of human-centered remote operation software, which ceased operations during first quarter 2024.
- 5) Represents recognition of the tax impact for the vesting of share-based compensation.
- 6) Non-GAAP amounts are calculated in total and may not equal the sum of the GAAP amounts and the non-GAAP adjustments due to rounding.
- 7) For first quarter 2024, ArcBest reported a net loss on a GAAP basis and reported net income on a non-GAAP basis. The average common shares outstanding used to calculate non-GAAP diluted earnings per share for first quarter 2024 were adjusted to include unvested restricted stock awards, which were excluded from the calculation of GAAP diluted earnings per share due to the net loss.

ARCBEST CORPORATION – CONSOLIDATED		Three Months Ended			
Millions (\$000,000), except per share data	3/31/2024 3/31/2023		3/31/2023		
Operating Income from Continuing Operations					
Amounts on a GAAP basis	\$	22.4	\$	21.2	
Innovative technology costs, pre-tax (1)		9.7		12.5	
Purchase accounting amortization, pre-tax (2)		3.2		3.2	
Change in fair value of contingent consideration, pre-tax (3)		7.3		15.0	
Non-GAAP amounts	\$	42.6	\$	51.9	
Net Income from Continuing Operations					
Amounts on a GAAP basis	\$	(2.9)	\$	18.8	
Innovative technology costs, after-tax (includes related financing costs) (1)		7.4		9.5	
Purchase accounting amortization, after-tax (2)		2.4		2.4	
Change in fair value of contingent consideration, after-tax (3)		5.5		11.3	
Change in fair value of equity investment, after-tax (4)		21.6		-	
Life insurance proceeds and changes in cash surrender value		(1.2)		(1.5)	
Tax benefit from vested RSUs (5)		(0.5)		(1.1)	
Non-GAAP amounts (6)	\$	32.3	\$	39.5	

Diluted Earnings Per Share from Continuing Operations (7)		
Amounts on a GAAP basis	\$ (0.12)	\$ 0.75
Innovative technology costs, after-tax (includes related financing costs) (1)	0.31	0.38
Purchase accounting amortization, after-tax (2)	0.10	0.10
Change in fair value of contingent consideration, after-tax (3)	0.23	0.45
Change in fair value of equity investment, after-tax (4)	0.90	-
Life insurance proceeds and changes in cash surrender value	(0.05)	(0.06)
Tax benefit from vested RSUs (5)	(0.02)	(0.04)
Non-GAAP amounts (6)	\$ 1.34	\$ 1.58



Reconciliations of GAAP to Non-GAAP Financial Measures (Unaudited)

- 1) Adjusted EBITDA is a primary component of the financial covenants contained in ArcBest Corporation's Fourth Amended and Restated Credit Agreement. Management believes Adjusted EBITDA to be relevant and useful information, as EBITDA is a standard measure commonly reported and widely used by analysts, investors, and others to measure financial performance and ability to service debt obligations. Furthermore, management uses Adjusted EBITDA as a key measure of performance and for business planning. However, these non-GAAP financial measures should not be construed as better measurements than operating income (loss), operating cash flow, net income, or earnings per share, as determined under GAAP. Non-GAAP financial measures should be viewed in addition to, and not as an alternative for, our reported results. Other companies may calculate EBITDA differently; therefore, our Adjusted EBITDA may not be comparable to similarly titled measures of other companies.
- 2) Includes amortization of intangibles associated with acquired businesses.
- 3) Represents change in fair value of the contingent earnout consideration recorded for the MoLo acquisition.
- 4) Represents noncash lease-related impairment charges for a Vaux pilot facility, a service center and office spaces that were made available for sublease.
- 5) Represents estimated settlement expenses related to the classification of certain Asset-Light employees under the *Fair Labor Standards Act*.
- 6) Represents a noncash impairment charge to write off our equity investment in Phantom Auto, a provider of human-centered remote operation software, which ceased operations during first guarter 2024.
- 7) Adjusted EBITDA amounts are calculated in total and may not equal the sum of the Net Income and the adjustments due to rounding.

CONSOLIDATED ADJUSTED EBITDA (1)	Twelve Months Ended March 31, 2024
	(\$ millions)
Net Income from Continuing Operations	\$ 120.4
Interest and other related financing costs	9.0
Income tax provision	38.3
Depreciation and amortization (2)	147.2
Amortization of share-based compensation	12.1
Change in fair value of contingent consideration (3)	(26.8)
Lease impairment charges (4)	30.2
Legal settlement (5)	9.5
Change in fair value of equity investment (6)	25.0
Consolidated Adjusted EBITDA (7)	\$ 364.8

	Three Months	Three Months Ended March 31			
ASSET-LIGHT ADJUSTED EBITDA (1)	2024	2023			
	(\$ m	illions)			
Operating Income (Loss)	\$ (15.3)	\$ (14.1)			
Depreciation and amortization (2)	5.1	5.1			
Change in fair value of contingent consideration (3)	7.3	15.0			
Adjusted EBITDA (7)	\$ (2.9)	\$ 6.0			



Reconciliations of GAAP to Non-GAAP Financial Measures (Unaudited)

- Represents costs associated with the freight handling pilot test program at ABF Freight, for which the decision was made to pause the pilot during third quarter 2023.
- 2) Non-GAAP amounts are calculated in total and may not equal the sum of the GAAP amounts and the non-GAAP adjustments due to rounding.
- 3) Represents the amortization of acquired intangible assets in the Asset-Light segment.
- 4) Represents change in fair value of the contingent earnout consideration recorded for the MoLo acquisition.

Three Months Ended

Millions (\$000,000)	3/31/2024			3/31/2023		
ASSET-BASED						
Operating Income						
Amounts on a GAAP basis	\$	53.5	92.0%	\$	47.5	93.2%
Innovative technology costs, pre-tax (1)	·	-	-	·	6.1	(0.9)
Non-GAAP amounts (2)	\$	53.5	92.0%	\$	53.5	92.3%
ASSET-LIGHT						
Operating Income (Loss)						
Amounts on a GAAP basis	\$	(15.3)	103.8%	\$	(14.1)	103.2%
Purchase accounting amortization, pre-tax (3)		3.2	(8.0)		3.2	(0.7)
Change in fair value of contingent consideration, pre-tax (4)		7.3	(1.8)		15.0	(3.4)
Non-GAAP amounts (2)	\$	(4.7)	101.2%	\$	4.1	99.1%

